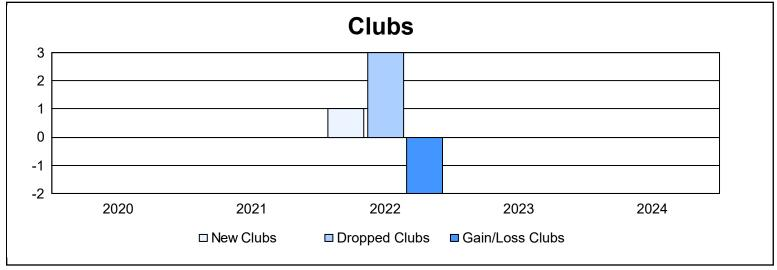
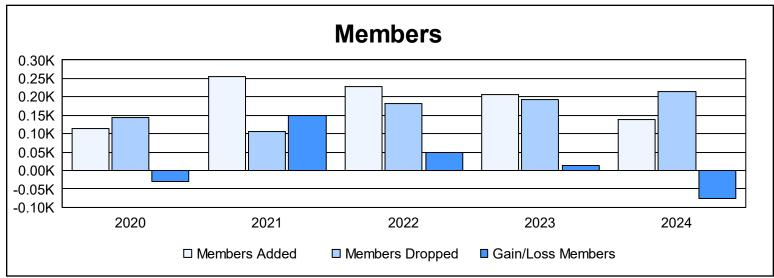
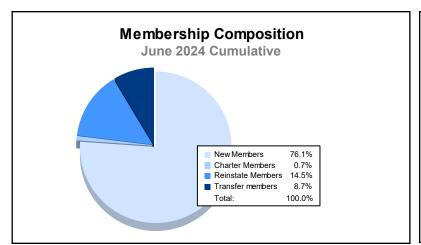
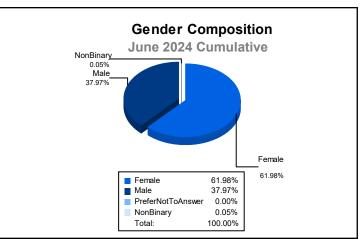
District 60 B As of June 2024 Cumulative

Year	New Clubs	Dropped Clubs	Gain/ Loss Clubs	New Members	Charter Members	Reinstate Members	Transfer Members	Total Member Added	Total Members Dropped	Gain/ Loss Members
2019-2020	0	0	0	108	0	4	2	114	145	-31
2020-2021	0	0	0	250	0	4	1	255	106	149
2021-2022	1	3	-2	180	35	9	5	229	181	48
2022-2023	0	0	0	148	2	49	6	205	192	13
2023-2024	0	0	0	105	1	20	12	138	214	-76
Average	0	1	0	158	8	17	5	188	168	21









MBR0065 Page 2 of 2 8/14/2024 5:23:07PM